



THE CAMPAIGN FOR FAIR EDUCATION FUNDING

Because every child deserves a chance to succeed.

Central Fulton School District

Every public school must have the resources necessary to enable every child to meet state academic standards, be prepared for post-secondary success, and become productive, knowledgeable, and engaged adults.

Recently the Commonwealth has made important progress towards these goals by implementing a balanced funding formula which removes politics from state school funding decisions, directing money to school districts based on objective factors, such as student enrollment, the needs of the student population, and school district wealth and capacity to raise local revenues.

Equally important, the Governor and General Assembly has increased school funding using the new formula in the last several budgets. For the Central Fulton School District that has meant an increase in funding of \$170,000 since 2015-16.

Making real progress towards ensuring that all students – no matter where they live – can succeed in school and meet the state’s academic standards will require more state funding in the years ahead. Fully funding the new formula through increases over the next several years would mean \$1.2 million more for Central Fulton schools once completely phased in.

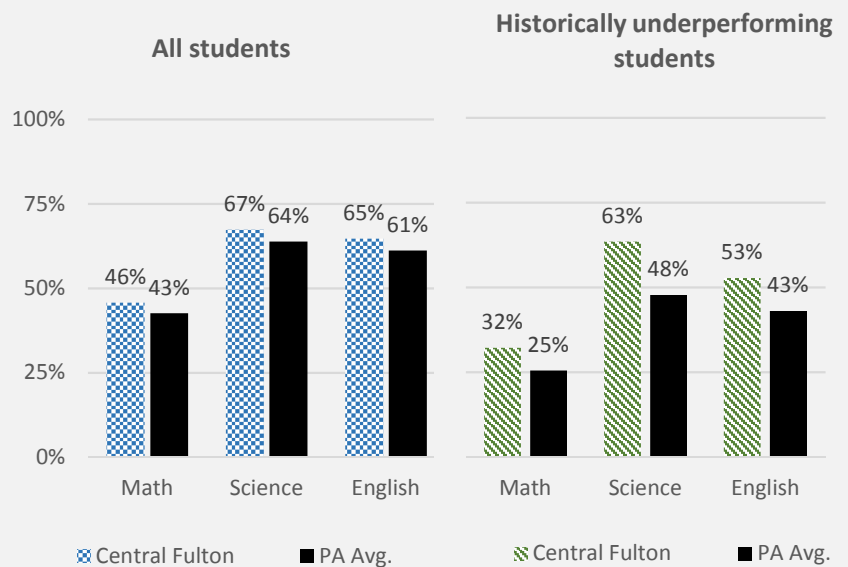
The remainder of this fact sheet presents the most recently available (2015-16) full details of district revenues, expenses, demographics and student performance.

School District Revenue and Taxes (2015-16)

	Central Fulton	Rank (1=highest, n=500)	Percent change from 2010-11
Total Revenues	\$14.8 million		1%
% Federal	5%		-63%
% State	57%		13%
% Local	38%		11%
Revenue per student	\$14,613	361	-2%
PA Avg.	\$16,533		9%
Local Taxes	\$5.3 million		7%
Property Tax (%)	81%		6%
Other Taxes (%)	19%		12%
Property Values	\$418.4 million		6%
Tax Effort (mills) ¹	12.6	458	-5%

Student Performance (2017 PSSA)

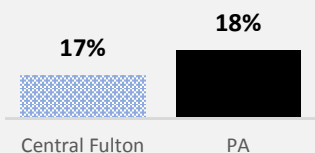
Percent of students who score proficient or above (8th Grade)



Early Childhood Programs

Pre-Kindergarten	Yes
Kindergarten (Half-Day)	Yes
Kindergarten (Full-Day)	Yes

Child Poverty Rate



State Senator:

Sen. John Eichelberger (R)

School District Expenditures and Employment (2015-16)

	Central Fulton	Rank (1=highest, n=500)	Percent change from 2010-11
Total Expenditures	\$14.2 million		-13%
Regular Education	48%		-8%
Special Education	12%		-1%
Charter Payments: Regular	0%		-100%
Charter Payments: Special Ed	0%		-100%
Retirement Contributions	11%		318%
Expenditures per student	\$13,992	26	-15%
PA Avg.	\$16,425		9%
Total Fund Balance	\$3.5 million		257%
% of Total Expenditures	25%	167	
Debt Service	\$581,094		-58%
% of Total Expenditures	4%	425	
Total employees	112		-13%

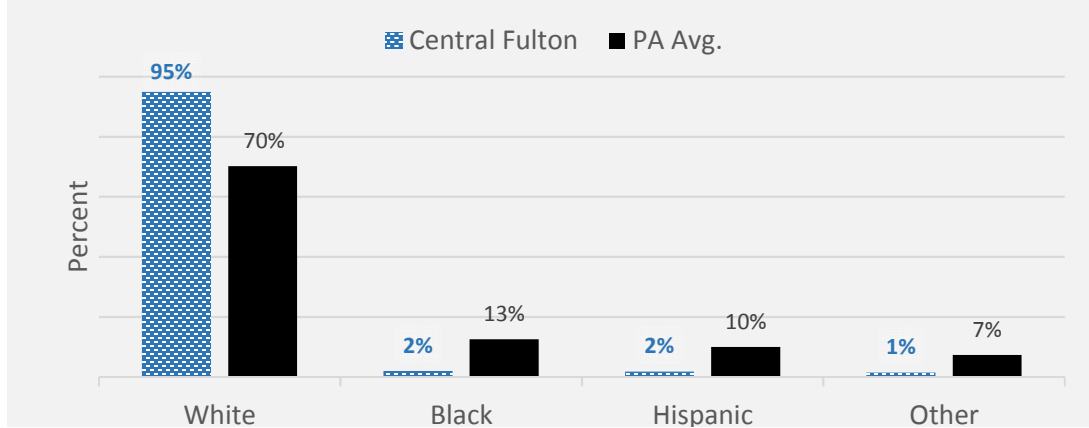
State Representative:

Rep. Jesse Topper (R)

Enrollment Statistics (2015-16)

	Central Fulton	PA Avg.	Percent change from 2010-11
Average Daily Membership	1,013	3,447	3%
Charter School	3%	8%	NA
Special Education	12%	15%	NA
Economically Disadvantaged	45%	43%	NA
English Language Learners ¹	0%	3%	NA
Graduation Rate	85%	88%	-6%

Student Demographics (%)



Notes. Unless specified otherwise the data presented here are from the Pennsylvania Department of Education. The percent change in dollar figures from 2010-11 is calculated after adjusting for inflation based on the Consumer Price Index - All Urban Consumers for Philadelphia-Wilmington-Atlantic City, PA-NJ-DE-MD (2015-16 dollars). The graduation rate is the 4-year cohort graduation rate for the 2015-16 school year. The child poverty rate is for children ages 6 to 17. Estimates of additional state funding necessary to fully fund school districts were provided by the Public Interest Law Center. Local tax effort also known as equalized mills is a standardized millage calculated by dividing a school district's total taxes collected and remitted by its total market value as certified by the Pennsylvania State Tax Equalization Board. This fact sheet was assembled by Waslala Miranda and Mark Price of the Keystone Research Center.

¹ data on local tax effort and english language learners are for 2014-15.